

# Request online submission

To apply for online submission, you must be registered and logged in to baubook. https://www.baubook.at/zentrale

## 1. Log in



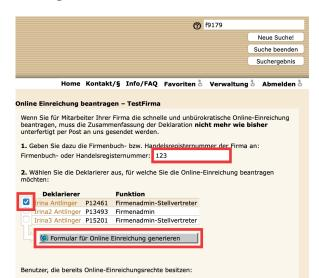
Click on the button "Register" on our internet platform "www.baubook.at/zentrale" and then on "Administration".

#### 2. Request online submission



Click on "Companies" and select the desired company. Then click on "Apply for online submission".

### 3. Assignment clerk



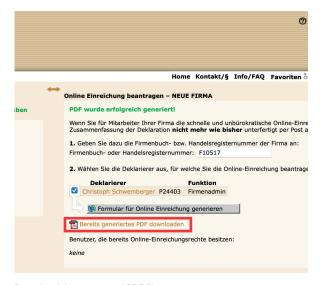
- 1. Indicate the company register number of the company concerned
- $2. \ Select the \ declarant for \ which \ the \ online \ submission \ is \ requested.$
- 3. click "Request online submission"

#### IMPORTANT!

The new declarer must have an active baubook user account and be assigned to the company as a clerk with this account.




## 4. Generate "online submission" form



Download the generated PDF file

#### 5. Print, draw, send form





Please print out the application form and sign it. Then return it to us by post. The application contains 3 pages.